

	NAME	DATE
DRAWN	NjM	5/18/16
CHECKED		
ENG APPR.		

ALL DIMENSIONS ARE IN INCHES AND ARE NOMINAL. DIMENSIONS ON ACTUAL TRAILER MAY VARY FROM WHAT IS SHOWN ON PRINT BASED ON ACTUAL FRAMING AND TRAILER STRUCTURE. UNLESS NOTED AS CRITICAL

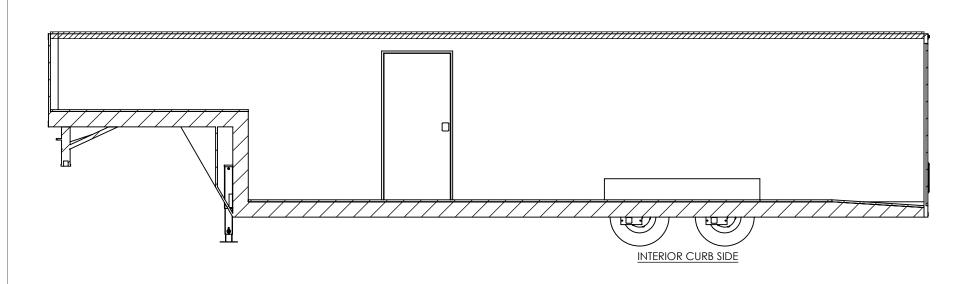
TEMPLATE BGA8.5x38TA FLOORPLAN

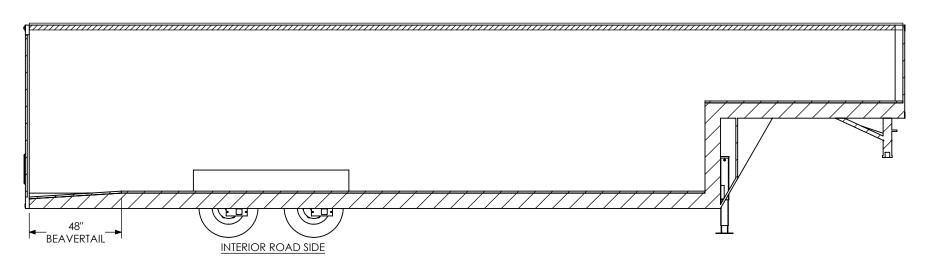
inTech Trailers

DWG. NO. REV BGA8.5 TA Trailer Assembly SCALE: 1:50 SHEET 1 OF 4

GRID = 12" x 12"

PROPRIETARY AND CONFIDENTIAL THE INFORMATION CONTAINED IN THIS DRAWING IS THE SOLE PROPERTY OF INTECH TRAILERS. ANY REPRODUCTION IN PART OR AS A WHOLE WITHOUT THE WRITTEN PERMISSION OF INTECH TRAILERS IS PROHIBITED.





STANDARD: - INTERIOR HEIGHT - 84" - ENTRANCE DOOR - 36"

PROPRIETARY AND CONFIDENTIAL

THE INFORMATION CONTAINED IN THIS DRAWING IS THE SOLE PROPERTY OF INTECH TRAILERS. ANY REPRODUCTION IN PART OR AS A WHOLE WITHOUT THE WRITTEN PERMISSION OF INTECH TRAILERS IS PROHIBITED.

ALL DIMENSIONS ARE IN INCHES AND ARE NOMINAL, DIMENSIONS ON ACTUAL TRAILER MAY VARY FROM WHAT IS SHOWN ON PRINT BASED ON ACTUAL FRAMING AND TRAILER STRUCTURE, UNLESS NOTED AS CRITICAL

ENG APPR.

inTech Trailers

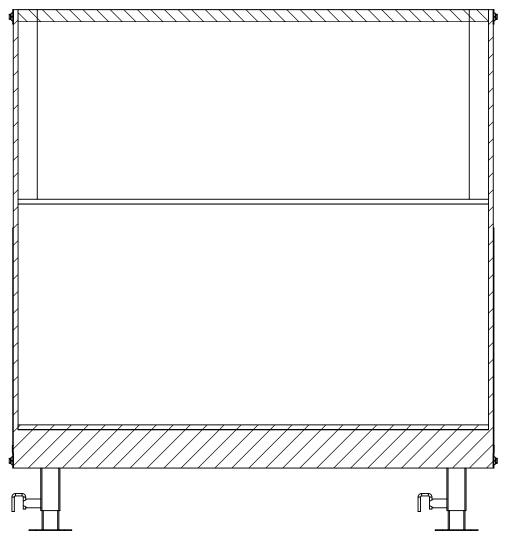
TEMPLATE BGA8.5x38TA INTERIOR SIDES

DWG. NO.

BGA8.5 TA Trailer Assembly

SCALE: 1:2

REV.
A



INTERIOR FRONT

	NAME	DATE
DRAWN	NjM	5/18/16
CHECKED		
ENG APPR.		

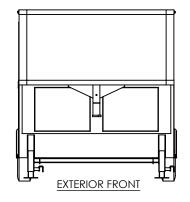
ALL DIMENSIONS ARE IN INCHES AND ARE NOMINAL, DIMENSIONS ON ACTUAL TRAILER MAY VARY FROM WHAT IS SHOWN ON PRINT BASED ON ACTUAL FRAMING AND TRAILER STRUCTURE, UNLESS NOTED AS CRITICAL

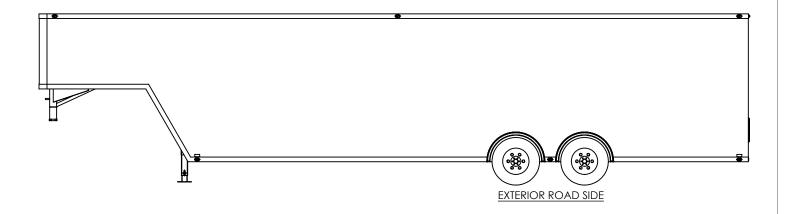
inTech Trailers TEMPLATE BGA8.5x38TA INTERIOR FRONT

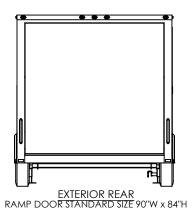
DWG. NO. REV BGA8.5 TA Trailer Assembly SCALE: 1:20 SHEET 3 OF 4

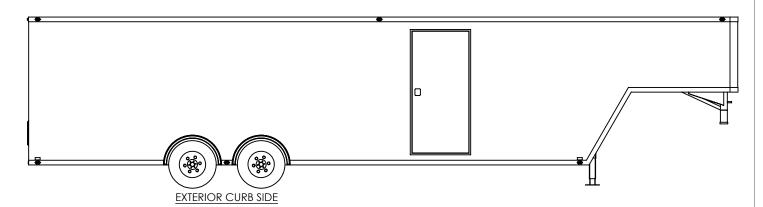
PROPRIETARY AND CONFIDENTIAL

THE INFORMATION CONTAINED IN THIS DRAWING IS THE SOLE PROPERTY OF INTECH TRAILERS. ANY REPRODUCTION IN PART OR AS A WHOLE WITHOUT THE WRITTEN PERMISSION OF INTECH TRAILERS IS PROHIBITED.









PROPRIETARY AND CONFIDENTIAL

THE INFORMATION CONTAINED IN THIS DRAWING IS THE SOLE PROPERTY OF INTECH TRAILERS. ANY REPRODUCTION IN PART OR AS A WHOLE WITHOUT THE WRITTEN PERMISSION OF INTECH TRAILERS IS PROHIBITED.

		NAME	DATE	
DRAW	'N	NjM	5/18/16	r
CHEC	KED			
ENG A	PPR.			

ALL DIMENSIONS ARE IN INCHES AND ARE NOMINAL. DIMENSIONS ON ACTUAL TRAILER MAY VARY FROM WHAT IS SHOWN ON PRINT BASED ON ACTUAL FRAMING AND TRAILER STRUCTURE. UNLESS NOTED AS CRITICAL

inTech Trailers

TEMPLATE BGA8.5x38TA EXTERIOR

DWG. NO.

BGA8.5 TA Trailer Assembly

SCALE: 1:62

REV.
A

SCALE: 1:62

SHEET 4 OF 4