

NAME DATE DRAWN NjM 5/18/16 CHECKED ENG APPR.

ALL DIMENSIONS ARE IN INCHES AND ARE NOMINAL. DIMENSIONS ON ACTUAL TRAILER MAY VARY FROM WHAT IS SHOWN ON PRINT BASED ON ACTUAL FRAMING AND TRAILER STRUCTURE. UNLESS NOTED AS CRITICAL

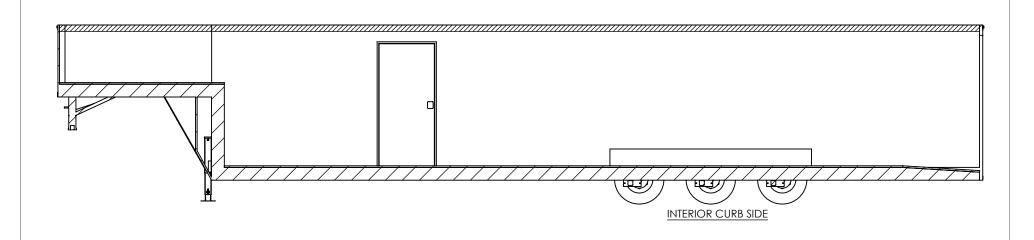
TEMPLATE WBGA8.5x48TTA FLOORPLAN

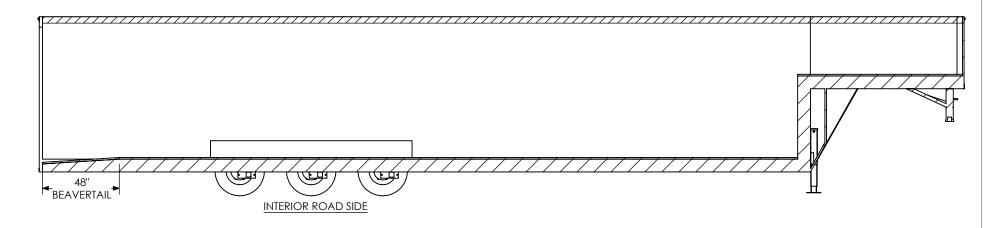
inTech Trailers

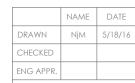
DWG. NO. REV WBGA8.5 TTA Trailer Assembly SHEET 1 OF 4 SCALE: 1:2

PROPRIETARY AND CONFIDENTIAL

THE INFORMATION CONTAINED IN THIS DRAWING IS THE SOLE PROPERTY OF INTECH TRAILERS. ANY REPRODUCTION IN PART OR AS A WHOLE WITHOUT THE WRITTEN PERMISSION OF INTECH TRAILERS IS PROHIBITED.







ALL DIMENSIONS ARE IN INCHES AND ARE NOMINAL. DIMENSIONS ON ACTUAL TRAILER MAY VARY FROM WHAT IS SHOWN ON PRINT BASED ON ACTUAL FRAMING AND TRAILER STRUCTURE. UNLESS NOTED AS CRITICAL TEMPLATE WBGA8.5x48TTA INTERIOR SIDES

inTech Trailers

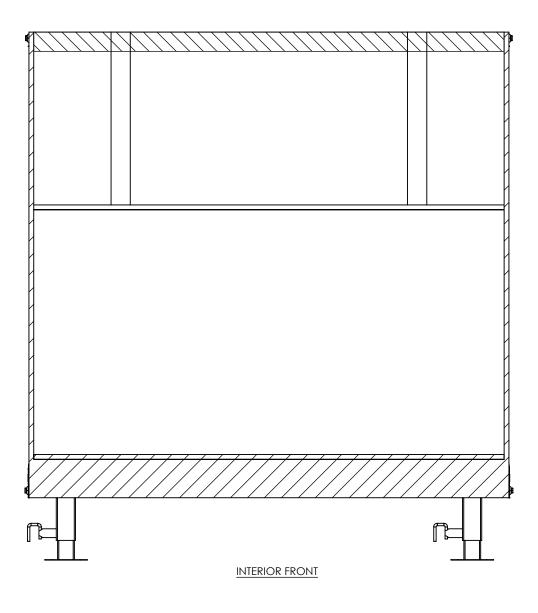
DWG. NO.

WBGA8.5 TTA Trailer Assembly

SCALE: 1:60

REV
A

STANDARD: - INTERIOR HEIGHT - 84" - ENTRANCE DOOR - 36" PROPRIETARY AND CONFIDENTIAL
THE INFORMATION CONTAINED IN THIS DRAWING IS THE
SOLE PROPERTY OF INTECT I REALIERS, ANY REPRODUCTION
IN PART OR AS A WHOLE WITHOUT THE WRITTEN PERMISSION
OF INTECH TRALIERS IS PROHIBITED.



PROPRIETARY AND CONFIDENTIAL

THE INFORMATION CONTAINED IN THIS DRAWING IS THE SOLE PROPERTY OF INTECH TRAILERS. ANY REPRODUCTION IN PART OR AS A WHOLE WITHOUT THE WRITTEN PERMISSION OF INTECH TRAILERS IS PROHIBITED.

DRAWN NjM 5/18/16 CHECKED ENG APPR.

ALL DIMENSIONS ARE IN INCHES AND ARE NOMINAL, DIMENSIONS ON ACTUAL TRAILER MAY VARY FROM WHAT IS SHOWN ON PRINT BASED ON ACTUAL FRAMING AND TRAILER STRUCTURE, UNLESS NOTED AS CRITICAL

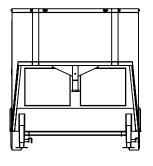
inTech Trailers

TEMPLATE WBGA8.5x48TTA INTERIOR FRONT

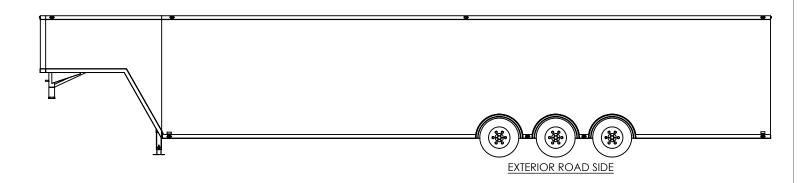
 DWG, NO.
 REV.

 WBGA8.5 TTA Trailer Assembly
 A

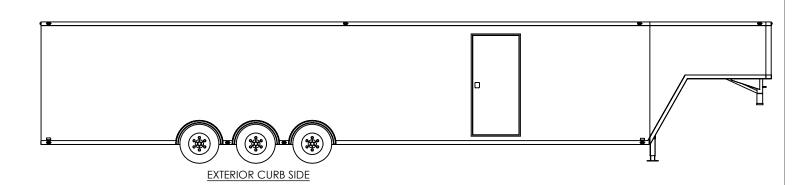
 SCALE: 1:20
 SHEET 3 OF 4



EXTERIOR FRONT







PROPRIETARY AND CONFIDENTIAL

THE INFORMATION CONTAINED IN THIS DRAWING IS THE SOLE PROPERTY OF INTECH TRAILERS. ANY REPRODUCTION IN PART OR AS A WHOLE WITHOUT THE WRITTEN PERMISSION OF INTECH TRAILERS IS PROHIBITED.

DR	RAWN	NjM	5/18/16	Г
CH	HECKED			
EN	G APPR.			
ALL DIMENSIONS ARE IN INCHES				

NAME DATE

ALL DIMENSIONS ARE IN INCHES AND ARE NOMINAL, DIMENSIONS ON ACTUAL TRAILER MAY VARY FROM WHAT IS SHOWN ON PRINT BASED ON ACTUAL FRAMING AND TRAILER STRUCTURE, UNLESS NOTED AS CRITICAL

inTech Trailers

TEMPLATE WBGA8.5x48TTA EXTERIOR SIDES

 DWG. NO.
 REV.

 WBGA8.5 TTA Trailer Assembly
 A

 SCALE: 1:96
 SHEET 4 OF 4